Q1 What school do you currently attend?

Answered: 112 Skipped: 0

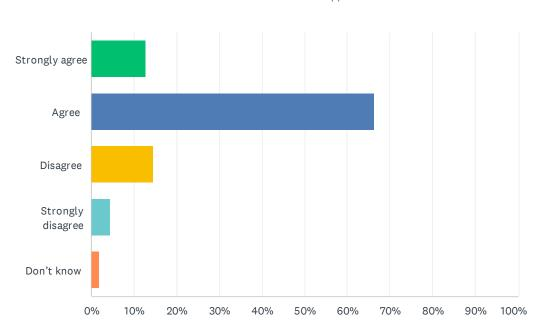


2024-25 EIPS Annual Feedback Survey: For Students

ANSWER CHOICES	RESPONSES	
Ardrossan Junior Senior High	0.00%	0
Bev Facey Community High	0.00%	0
Clover Bar Junior High	100.00%	112
F.R. Haythorne Junior High	0.00%	0
Fort Saskatchewan Christian	0.00%	0
Fort Saskatchewan High	0.00%	0
Fultonvale Elementary Junior High	0.00%	0
Lakeland Ridge	0.00%	0
Lamont High	0.00%	0
Next Step Fort Saskatchewan	0.00%	0
Next Step Sherwood Park	0.00%	0
Next Step Vegreville	0.00%	0
Rudolph Hennig Junior High	0.00%	0
Salisbury Composite High	0.00%	0
Sherwood Heights Junior High	0.00%	0
SouthPointe School	0.00%	0
Strathcona Christian Academy Secondary	0.00%	0
Vegreville Composite High	0.00%	0
TOTAL		112

Q2 At school, my individual learning needs are met.

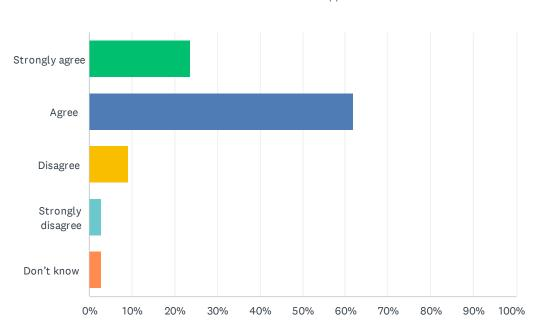




ANSWER CHOICES	RESPONSES	
Strongly agree	12.73%	14
Agree	66.36%	73
Disagree	14.55%	16
Strongly disagree	4.55%	5
Don't know	1.82%	2
TOTAL		110

Q3 At school, I'm encouraged to do my best.

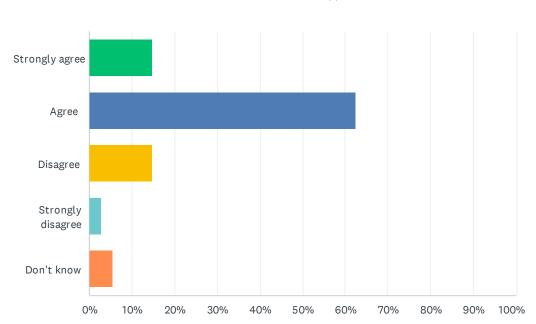




ANSWER CHOICES	RESPONSES	
Strongly agree	23.64%	26
Agree	61.82%	68
Disagree	9.09%	10
Strongly disagree	2.73%	3
Don't know	2.73%	3
TOTAL		110

Q4 I'm demonstrating growth in literacy.

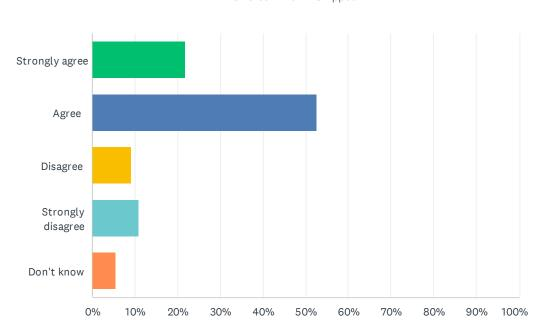




ANSWER CHOICES	RESPONSES	
Strongly agree	14.68%	16
Agree	62.39%	68
Disagree	14.68%	16
Strongly disagree	2.75%	3
Don't know	5.50%	6
TOTAL		109

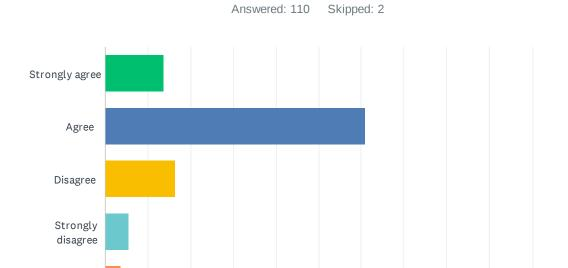
Q5 I'm demonstrating growth in numeracy.

Answered: 110 Skipped: 2



ANSWER CHOICES	RESPONSES	
Strongly agree	21.82%	24
Agree	52.73%	58
Disagree	9.09%	10
Strongly disagree	10.91%	12
Don't know	5.45%	6
TOTAL		110

Q6 I have an understanding of First Nations, Métis and Inuit culture and history.



Don't know

0%

10%

20%

30%

40%

50%

60%

70%

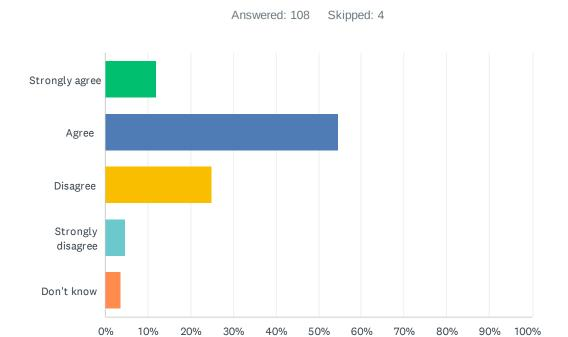
80%

ANSWER CHOICES	RESPONSES	
Strongly agree	13.64%	15
Agree	60.91%	67
Disagree	16.36%	18
Strongly disagree	5.45%	6
Don't know	3.64%	4
TOTAL		110

100%

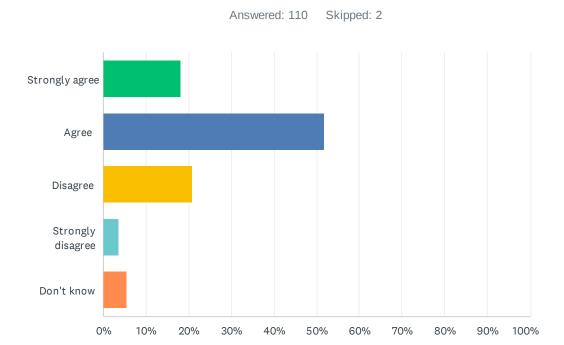
90%

Q7 I'm learning the knowledge, skills and attitudes necessary to be successful in life.



ANSWER CHOICES	RESPONSES	
Strongly agree	12.04%	13
Agree	54.63%	59
Disagree	25.00%	27
Strongly disagree	4.63%	5
Don't know	3.70%	4
TOTAL		108

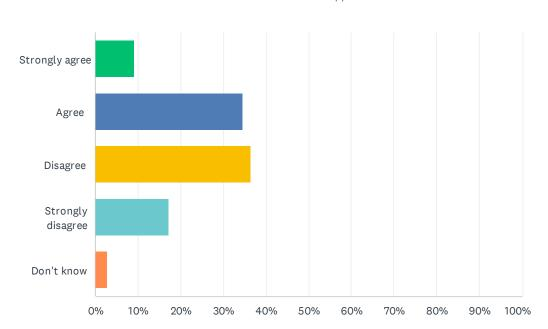
Q8 I feel supported by my school as I prepare for life beyond high school.



ANSWER CHOICES	RESPONSES	
Strongly agree	18.18%	20
Agree	51.82%	57
Disagree	20.91%	23
Strongly disagree	3.64%	4
Don't know	5.45%	6
TOTAL		110

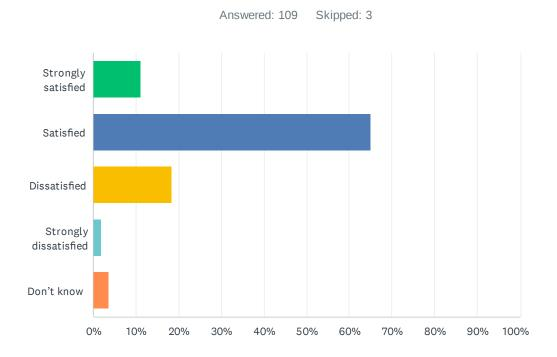
Q9 I find my school work interesting and am engaged in my learning.





ANSWER CHOICES	RESPONSES	
Strongly agree	9.09%	10
Agree	34.55%	38
Disagree	36.36%	40
Strongly disagree	17.27%	19
Don't know	2.73%	3
TOTAL		110

Q10 How satisfied are you with the quality of education you're receiving at your school?



ANSWER CHOICES	RESPONSES	
Strongly satisfied	11.01%	12
Satisfied	65.14%	71
Dissatisfied	18.35%	20
Strongly dissatisfied	1.83%	2
Don't know	3.67%	4
TOTAL		109

Q11 How satisfied are you with the quality of teaching you're receiving?

Strongly satisfied

Satisfied

Dissatisfied

Strongly dissatisfied

0%

10%

20%

30%

40%

50%

60%

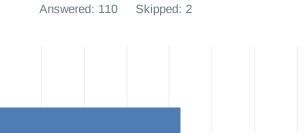
70%

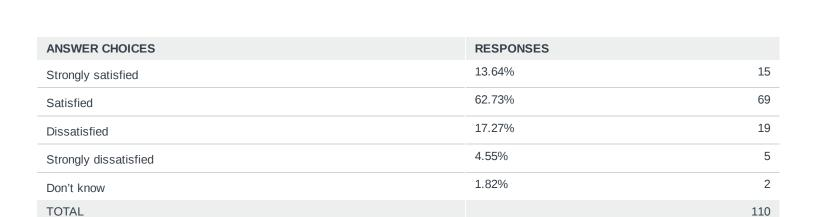
80%

90%

100%

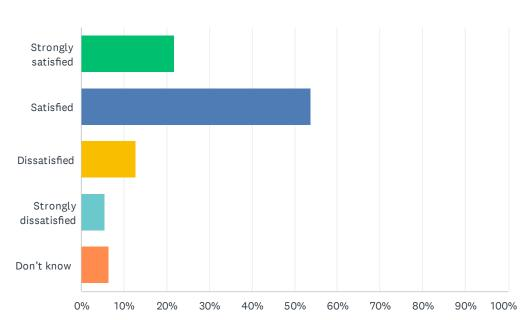
Don't know





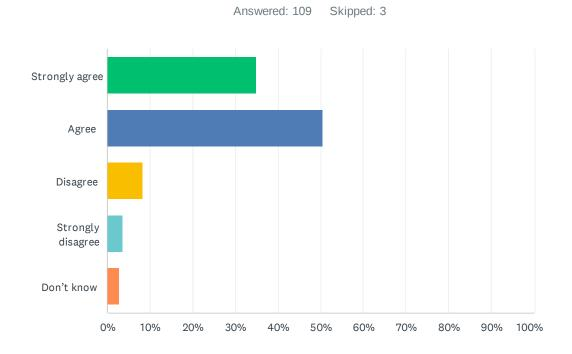
Q12 How satisfied are you with the leadership at your school?





ANSWER CHOICES	RESPONSES	
Strongly satisfied	21.82%	24
Satisfied	53.64%	59
Dissatisfied	12.73%	14
Strongly dissatisfied	5.45%	6
Don't know	6.36%	7
TOTAL		110

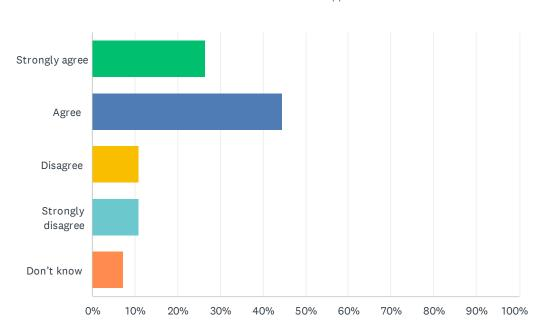
Q13 My school encourages students to be responsible, respectful and engaged citizens.



ANSWER CHOICES	RESPONSES	
Strongly agree	34.86%	38
Agree	50.46%	55
Disagree	8.26%	9
Strongly disagree	3.67%	4
Don't know	2.75%	3
TOTAL		109

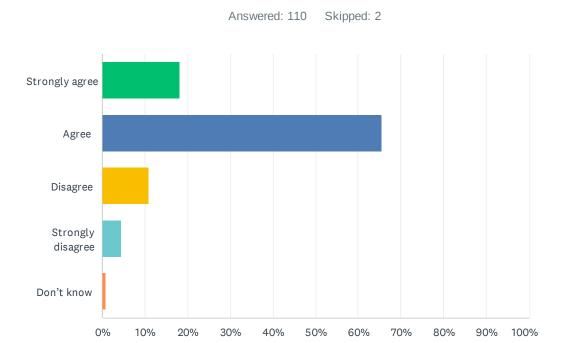
Q14 The staff at my school care about me.





ANSWER CHOICES	RESPONSES	
Strongly agree	26.36%	29
Agree	44.55%	49
Disagree	10.91%	12
Strongly disagree	10.91%	12
Don't know	7.27%	8
TOTAL		110

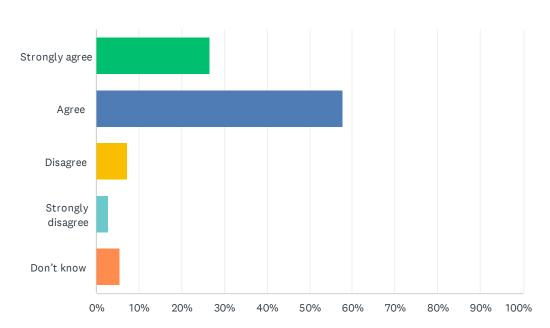
Q15 My school expects students to behave responsibly, and if not, they're dealt with fairly.



ANSWER CHOICES	RESPONSES	
Strongly agree	18.18%	20
Agree	65.45%	72
Disagree	10.91%	12
Strongly disagree	4.55%	5
Don't know	0.91%	1
TOTAL		110

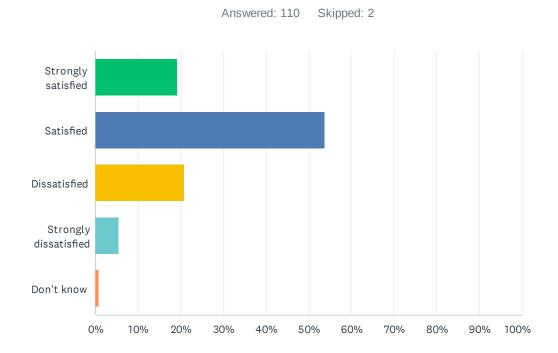
Q16 My school is safe.

Answered: 109 Skipped: 3



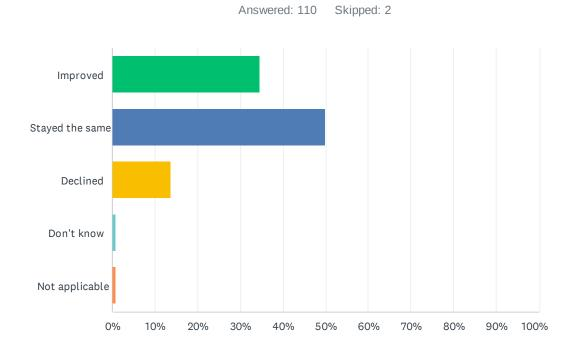
ANSWER CHOICES	RESPONSES	
Strongly agree	26.61%	29
Agree	57.80%	63
Disagree	7.34%	8
Strongly disagree	2.75%	3
Don't know	5.50%	6
TOTAL		109

Q17 How satisfied are you with the resources available to support your learning?



ANSWER CHOICES	RESPONSES	
Strongly satisfied	19.09%	21
Satisfied	53.64%	59
Dissatisfied	20.91%	23
Strongly dissatisfied	5.45%	6
Don't know	0.91%	1
TOTAL		110

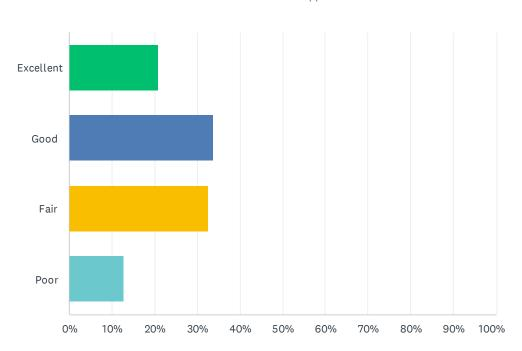
Q18 In your opinion, has the quality of education you've experienced improved, stayed the same or declined in the past three years?



ANSWER CHOICES	RESPONSES	
Improved	34.55%	38
Stayed the same	50.00%	55
Declined	13.64%	15
Don't know	0.91%	1
Not applicable	0.91%	1
TOTAL		110

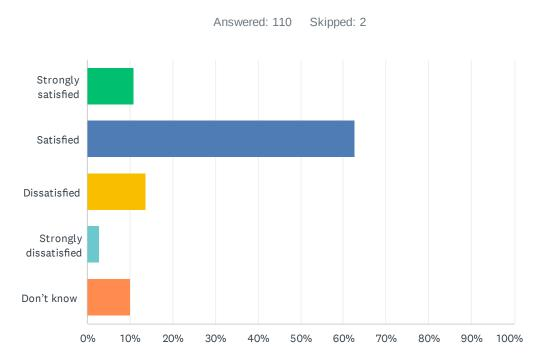
Q19 How do you rate the physical condition of your school?





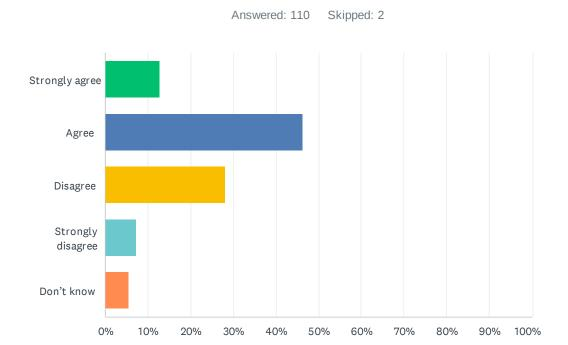
ANSWER CHOICES	RESPONSES	
Excellent	20.91%	23
Good	33.64%	37
Fair	32.73%	36
Poor	12.73%	14
TOTAL		110

Q20 How satisfied are you with the opportunities provided for your parents and caregivers to be involved in your education? Refer to the EIPS Parent Engagement overview for examples of involvement and engagement opportunities that help support student success.



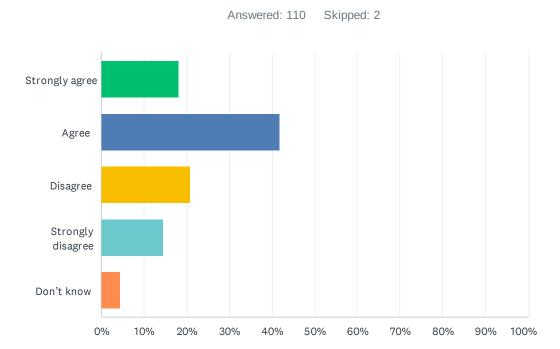
ANSWER CHOICES	RESPONSES	
Strongly satisfied	10.91%	12
Satisfied	62.73%	69
Dissatisfied	13.64%	15
Strongly dissatisfied	2.73%	3
Don't know	10.00%	11
TOTAL		110

Q21 Teachers keep me informed about my progress and achievement in my courses.



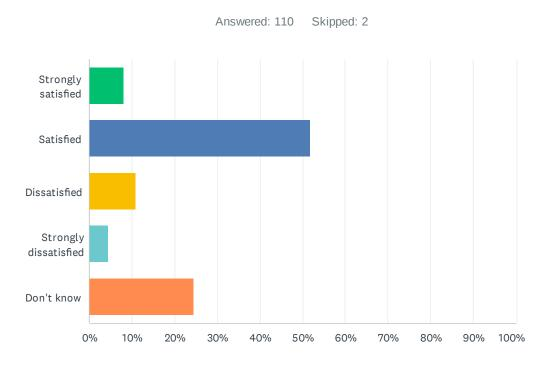
ANSWER CHOICES	RESPONSES	
Strongly agree	12.73%	14
Agree	46.36%	51
Disagree	28.18%	31
Strongly disagree	7.27%	8
Don't know	5.45%	6
TOTAL		110

Q22 I can openly and honestly communicate with teachers, staff and students at my school.



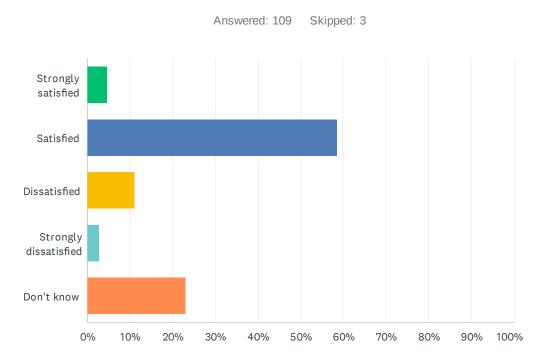
ANSWER CHOICES	RESPONSES	
Strongly agree	18.18%	20
Agree	41.82%	46
Disagree	20.91%	23
Strongly disagree	14.55%	16
Don't know	4.55%	5
TOTAL		110

Q23 How satisfied are you with the Division's commitment to engaging stakeholders—including students—about matters that affect decision-making and public education?Refer to the list of recent public engagement efforts throughout EIPS for examples of involvement and engagement opportunities.



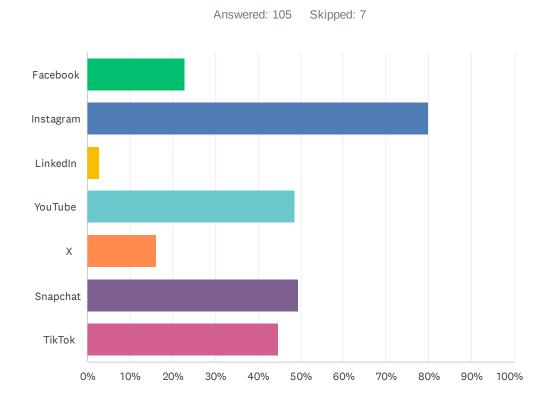
ANSWER CHOICES	RESPONSES	
Strongly satisfied	8.18%	9
Satisfied	51.82%	57
Dissatisfied	10.91%	12
Strongly dissatisfied	4.55%	5
Don't know	24.55%	27
TOTAL		110

Q24 How satisfied are you with the Division's commitment to advocating for public education? Refer to the Board Advocacy page for examples of ongoing advocacy work of the Board of Trustees.



ANSWER CHOICES	RESPONSES	
Strongly satisfied	4.59%	5
Satisfied	58.72%	64
Dissatisfied	11.01%	12
Strongly dissatisfied	2.75%	3
Don't know	22.94%	25
TOTAL		109

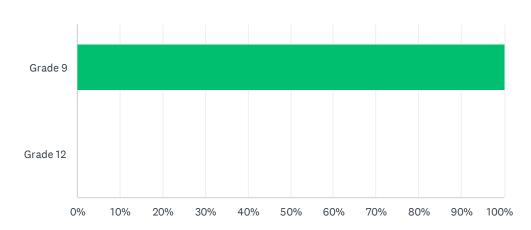
Q25 The Division and schools often share news and information on social media. Which of the following social media platforms do you use? Check all that apply.



ANSWER CHOICES	RESPONSES	
Facebook	22.86%	24
Instagram	80.00%	84
LinkedIn	2.86%	3
YouTube	48.57%	51
×	16.19%	17
Snapchat	49.52%	52
TikTok	44.76%	47
Total Respondents: 105		

Q26 What grade are you currently in?

Answered: 110 Skipped: 2



ANSWER CHOICES	RESPONSES	
Grade 9	100.00%	110
Grade 12	0.00%	0
TOTAL		110